

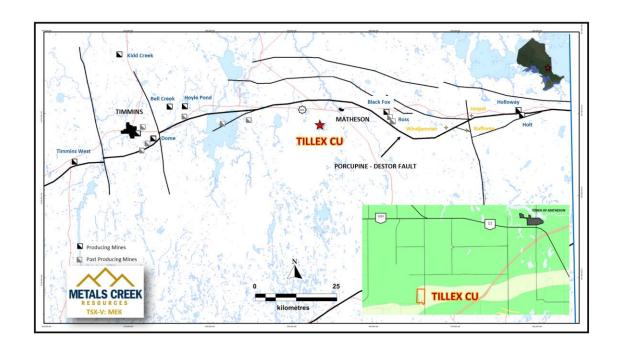
TILLEX COPPER

Metals Creek Resources (MEK) owns two patents covering 32.8 hectares and a copper deposit called the Tillex Deposit. The Tillex property was first discovered in 1973 by Westmin Resources Ltd. MEK acquired the property in September 2008 when MEK purchased said patents from Savant Explorations Ltd. Since the purchase of the property MEK has conducted linecutting, ground geophysics and drilled 18 holes to increase the drilling density of the deposit. The patent is located in Currie Twp, approximately 5km southwest of Matheson Ontario, along the prolific gold belt in close proximity to the Porcupine-Destor Break.


On the property is a **non 43-101 compliant** near surface resource of 1,338,000 tonnes grading 1.56% Cu that was calculated by Pacifica Resources Ltd. in 1990.



The property is within the Archean Tisdale Volcanic Assemblage, a steeply dipping, succession of pillowed, tholeiitic basalt and minor rhyolite with interflow meta-sedimentary rocks including chert, carbonaceous siltstone, lithic-wacke and argillites.



Mineralization on the property appears to be stratabound, hosted within but not limited to a thick package of graphitic argillite. The argillites are sub-vertical to steeply dipping (eastward) and strike at approximately 045°. The thickness of the chalcopyrite/pyrite mineralization within the graphitic argillites generally exceeds 20 meters containing up to 4-5% chalcopyrite +/- pyrite. The chalcopyrite mineralization within the argillites is mainly in the form of stringers and fine disseminations along with occasional round nodules, associated with late extensional qtz/feldspar stringers and veinlets. The clots or nodules of mineralization are generally elongate parallel to stratigraphy and reach as large as 3-4cm in diameter. Much of the disseminated/stringer mineralization conforms to bedding, but cross-cutting stringers are not un-common. Occasionally semi-massive to massive chalcopyrite seams are cut as seen in the photo below. Chalcopyrite is also found in stringer form in dacite tuffs adjacent to the argillites. Associated with the copper mineralization is elevated silver, with significant zones such as 355.30g/t Ag / 5.00m










Plate A: Semi-massive to massive chalcopyrite in argillites

Plate B: Nodule style chalcopyrite in argillites

Plate C: Random/cross-cutting chalcopyrite stringers/veinlets

Plate D: disseminated to stringer chalcopyrite conforming to bedding

Feldspar porphyry dikes are spatially associated with the mineralization and intrude both the mineralized argillites and volcaniclastic host rocks. These dikes are generally weakly altered and contain trace to 1% diFeldspar porphyry dikes are spatially associated with the mineralization and intrude both the mineralized argillites and volcaniclastic host rocks. These dikes are generally weakly altered and contain trace to 1% disseminated chalcopyrite mineralization within late quartz structuresseminated chalcopyrite mineralization within late quartz structures.



Copper mineralization within feldspar porphyry

Minor galena and sphalerite has been found within thin late quartz-carbonate stringers/veinlets adding anomalous grades of lead and zinc respectively. The base metal numbers generally lie within the dacites, outside of the sediment package that hosts the copper mineralization.



Lead/zinc mineralization along thin veinlet

Metals Creek Drilling Cu-Ag Highlights

Hole	From (m)	To (m)	Length (m)	Cu%	Ag g/t		
TX08-001	37.20	65.00	27.80	0.272	NA		
TX08-002	30.95	128.00	97.05	1.194	NA		
incl.	30.95	68.00	37.05	2.583	NA		
TX08-003	36.10	41.00	4.90	0.616	NA		
and	50.63	73.50	22.87	1.051	NA		
incl.	54.00	62.30	8.30	2.362	NA		
TX08-004	42.00	123.13	81.13	1.834	NA		
incl.	53.00	80.00	27.00	2.726	NA		
TX08-005	51.51	123.00	71.49	1.293	NA		
incl.	51.51	57.66	6.15	1.288	NA		
incl.	73.66	107.95	34.29	2.160	NA		
incl.	117.08	123.00	5.92	1.137	NA		
TX08-006	39.84	93.03	53.19	0.659	NA		
incl.	64.00	85.00	21.00	1.060	NA		
TX08-007	110.43	124.80	14.37	0.874	NA		
incl.	110.43	117.30	6.87	1.270	NA		
TX08-008	48.00	90.00	42.00	1.395	NA		
incl.	48.00	71.00	23.00	2.136	NA		
TX08-010	46.70	68.30	21.60	0.830	NA		
incl.	46.70	54.00	7.30	0.985	NA		
TX08-015	41.20	49.00	7.80	0.659	NA		
and	100.00	114.00	14.00	1.106	NA		
incl.	100.00	107.00	7.00	1.504	NA		
TX11-001	40.70	107.00	66.30	1.432	6.784		
incl.	87.20	102.00	14.80	2.952	14.995		
TX11-002	39.30	82.50	43.20	1.265	<i>5.453</i>		
TX11-003	86.84	96.88	10.04	1.391	8.970		
TX11-004	55.10	60.00	4.90	1.197	6.811		
TX11-005	41.64	83.00	41.36	0.446	5.446		
incl.	41.64	47.64	6.00	1.471	8.681		
TX11-006	48.00	81.00	33.00	0.855	9.360		
incl.	48.00	57.50	9.50	2.062	6.351		
incl.	73.53	79.35	5.82	0.298	20.193		
TX11-007	No significant assays						
TX11-008	54.77	140.25	85.48	1.650	33.237		
incl.	89.00	94.00	5.00	5.553	355.296		

Metals Creek Drilling Pb-Zn Highlights

Hole	From (m)	To (m)	Length (m)	Pb%	Zn%
TX08-002	72.00	110.00	38.00	0.29	0.50
incl.	97.50	99.43	1.93	0.46	1.67
incl.	107.00	109.00	2.00	2.02	3.60
TX08-009	96.00	99.00	3.00	0.17	0.60
and	99.00	101.00	2.00	1.01	nsa
TX08-014	85.00	89.00	4.00	0.43	0.33
and	98.94	99.71	0.77	2.11	0.54
TX11-003	63.40	67.00	3.60	0.52	nsa

